

TABLE OF CONTENTS

	Page <u>Number</u>
Independent Auditor's Report	1 - 2
Management's Discussion and Analysis	3 - 6
Basic Financial Statements	
Statement of Balance Sheet and Net Position – Governmental Funds	7
Reconciliation of the Balance Sheet – Governmental Funds to the Statement of Net Position	8
Statement of Activities and Revenues, Expenditures, and Changes in Fund Balance/Net Position – Governmental Funds	9
Reconciliation of the Statement of Revenues, Expenditures, and Changes in Fund Balance/Net Position – Governmental Funds to the Statement of Activities	10
Notes to the Financial Statements	11 - 17
Required Supplementary Information	
Budgetary Comparison Schedule – General Fund	18
Notes to Required Supplementary Information	19

Goldman, Hunt & Notz, L.L.P.

Certified Public Accountants

DONALD G. GOLDMAN, CPA D. DALE HUNT, CPA JAMIE K. NOTZ, CPA, CVA*

*CERTIFIED VALUATION ANALYST

MEMBERS OF:
AMERICAN INSTITUTE OF
CERTIFIED PUBLIC ACCOUNTANTS

KEITH H. COX, CPA, CISA SYLVIA H. GORIS, CPA STEPHANIE S. KOCH, CPA TREY A. PARMA, CPA

TEXAS SOCIETY OF CERTIFIED PUBLIC ACCOUNTANTS

CERTIFIED INFORMATION SYSTEMS AUDITOR

INDEPENDENT AUDITOR'S REPORT

To the Board of Directors Calhoun County Groundwater Conservation District Port Lavaca, Texas

We have audited the accompanying financial statements of the governmental activities and each major fund of the Calhoun County Groundwater Conservation District as of and for the year ended September 30, 2019, and the related notes to the financial statements, which collectively comprise the District's basic financial statements as listed in the table of contents.

Management's Responsibility for the Financial Statements

Management is responsible for the preparation and fair presentation of these financial statements in accordance with accounting principles generally accepted in the United States of America; this includes the design, implementation, and maintenance of internal control relevant to the preparation and fair presentation of financial statements that are free from material misstatement, whether due to fraud or error.

Auditor's Responsibility

Our responsibility is to express opinions on these financial statements based on our audit. We conducted our audit in accordance with auditing standards generally accepted in the United States of America. Those standards require that we plan and perform the audit to obtain reasonable assurance about whether the financial statements are free from material misstatement.

An audit involves performing procedures to obtain audit evidence about the amounts and disclosures in the financial statements. The procedures selected depend on the auditor's judgment, including the assessment of the risks of material misstatement of the financial statements, whether due to fraud or error. In making those risk assessments, the auditor considers internal control relevant to the entity's preparation and fair presentation of the financial statements in order to design audit procedures that are appropriate in the circumstances, but not for the purpose of expressing an opinion on the effectiveness of the entity's internal control. Accordingly, we express no such opinion. An audit also includes evaluating the appropriateness of accounting policies used and the reasonableness of significant accounting estimates made by management, as well as evaluating the overall presentation of the financial statements.

We believe that the audit evidence we have obtained is sufficient and appropriate to provide a basis for our audit opinions.

Opinions

In our opinion, the financial statements referred to above present fairly, in all material respects, the respective financial position of the governmental activities and each major fund of the Calhoun County Groundwater Conservation District, as of September 30, 2019, and the respective changes in financial position for the year then ended in accordance with accounting principles generally accepted in the United States of America.

Other Matters

Required Supplementary Information

Accounting principles generally accepted in the United States of America require that the management's discussion and analysis and budgetary comparison information on pages 3-6 and 18-19 be presented to supplement the basic financial statements. Such information, although not a part of the basic financial statements, is required by the Governmental Accounting Standards Board, who considers it to be an essential part of financial reporting for placing the basic financial statements in an appropriate operational, economic, or historical context. We have applied certain limited procedures to the required supplementary information in accordance with auditing standards generally accepted in the United States of America, which consisted of inquiries of management about the methods of preparing the information and comparing the information for consistency with management's responses to our inquiries, the basic financial statements, and other knowledge we obtained during our audit of the basic financial statements. We do not express an opinion or provide any assurance on the information because the limited procedures do not provide us with sufficient evidence to express an opinion or provide any assurance.

Goldman, Hunt & Notz, L.L.P.

Hant.) The

February 24, 2020

CALHOUN COUNTY GROUNDWATER CONSERVATION DISTRICT MANAGEMENT'S DISCUSSION AND ANALYSIS For the Year Ended September 30, 2019

As management of Calhoun County Groundwater Conservation District (District), we offer readers of the District's financial statements this narrative overview and analysis of the financial activities of the District for the fiscal year ended September 30, 2019. This discussion and analysis is intended to be an easily readable analysis of the District's financial activities based on currently known facts, decisions or conditions. This analysis focuses on current year activities and should be read in conjunction with the financial statements that follow.

Report Layout

In addition to the Management's Discussion and Analysis (MD&A), the report consists of basic financial statements, notes to the financial statements, and required supplementary information. The basic financial statements are highly condensed and present a government-wide view of the District's finances. These government-wide statements are designed to be more corporate-like in that all activities are consolidated into a total for the District. The notes to the financial statements provide additional information that is essential to a full understanding of the data provided in the government-wide basic financial statements.

Basic Financial Statements

- The Statement of Balance Sheet and Net Position Governmental Funds is the first of two governmental fund and government-wide financial statements which focus on resources available for future operations. In simple terms, this statement presents a snapshot view of the assets the District owns, the liabilities it owes and the net difference. The net difference is further separated into amounts restricted for specific purposes and unrestricted amounts. The presentation is similar to a private-sector business.
- The second governmental fund and government-wide financial statement is called the Statement of Activities and Revenues, Expenditures, and Changes in Fund Balance/Net Position Governmental Funds. This statement summarizes the District's revenues and expenditures for the year. Once again, the presentation is similar to a private-sector business.
- The notes to the financial statements provide additional disclosure required by governmental accounting standards and provide information to assist the reader in understanding the District's financial condition.

The discussion and analysis of the District's financial performance provides an overall review of its financial activities for the year ended September 30, 2019. The intent of this discussion and analysis is to look at the District's financial performance as a whole; readers should also review the basic financial statements to enhance their understanding of the District's financial performance.

CALHOUN COUNTY GROUNDWATER CONSERVATION DISTRICT MANAGEMENT'S DISCUSSION AND ANALYSIS For the Year Ended September 30, 2019

Financial Highlights

- The assets of Calhoun County Groundwater Conservation District exceeded its liabilities at the close of the fiscal year ended September 30, 2019 by \$994,388 (net position). Of this amount, \$990,718 of unrestricted net position is available to meet the District's ongoing obligations.
- At September 30, 2019 the District's General Fund reported a combined ending fund balance of \$982,970 of which \$112,889 was committed for legal contingencies, \$677,331 was committed for ground water research and management, \$2,553 was nonspendable for prepayments, and \$190,197 was unassigned.
- At September 30, 2019, unassigned fund balance for the General Fund was \$190,197 or 151% of total General Fund expenditures.
- The total cost of all District activities was \$127,689 for the fiscal year.

Government-wide Overall Financial Analysis

Calhoun County Groundwater Conservation District Components of Net Position September 30, 2019 With Comparative Totals for September 30, 2018 (in thousands)

			Governmental Activities			Total Government				nount	%
	2	019	2	018	2	:019	2	2018	Ch	ange	Change
Current and other assets Capital assets Total assets	\$ 	995 4 999	\$	762 5 767	\$	995 4 999	\$ 	762 5 767	\$ 	233 (1) 232	31% -20% 30%
Current and other liabilities Total liabilities		5 5		7		<u>5</u>	_	7		(2)	-29% -29%
Net position: Net investment in capital assets Unrestricted Total net position	-\$	4 990 994	\$	5 755 760	\$_	4 990 994	-\$	5 755 760	-\$	(1) 235 234	-20% 31% 31%

The total net position increased by approximately \$234,000. This increase is primarily driven by increases in cash and other assets of \$233,000, a decrease in capital of assets of \$1,000 due to depreciation, and a decrease in liabilities of \$2,000.

CALHOUN COUNTY GROUNDWATER CONSERVATION DISTRICT MANAGEMENT'S DISCUSSION AND ANALYSIS For the Year Ended September 30, 2019

Government-wide Overall Financial Analysis (Concluded)

Calhoun County Groundwater Conservation District Condensed Statement of Activities For the Year Ended September 30, 2019 With Comparative Totals for the Year Ended September 30, 2018 (in thousands)

	Governmental Activities			Total Government				Amount		%	
	2	2019	2	2018		2019		2018		ange	Change
Revenues		·									
General revenues											
Taxes	\$	360	\$	353	\$	360	\$	353	\$	7	2%
Other income		2		2		2		2		-	0%
Total revenues		362		355		362		355		7	2%
Expenses											
Personnel		59		52		59		52		7	13%
Professional fees		43		42		43		42		1	2%
Administrative		15		17		15		17		(2)	-12%
Educational materials		9		8		9		8		1	13%
Depreciation		2		2		2		2		-	0%
Total expenses		128		121		128		121		7	6%
Increase (decrease) in net position		234		234		234		234		-	0%
Net position - beginning		760		526		760		526		234	44%
Net position - ending	\$	994	\$	760	\$	994	\$	760	\$	234	31%

Total revenues increased by \$7,000 primarily due to an increase in the taxable value of the property in the county. Total expenses increased by \$7,000 primarily due to increases in personnel expense of \$7,000. This resulted in an overall decrease in the change in net position of less than \$1,000.

Budgetary Highlights

Actual revenues in the General Fund were greater than budgeted revenues by \$2,842. Actual General Fund expenditures were \$203,131 less than budgeted expenditures. The District revised its budget for the General Fund during the fiscal year ended September 30, 2019.

CALHOUN COUNTY GROUNDWATER CONSERVATION DISTRICT MANAGEMENT'S DISCUSSION AND ANALYSIS For the Year Ended September 30, 2019

Capital Assets

At September 30, 2019, the District had \$3,670 invested in net capital assets. Depreciation on assets was \$1,820 for the year.

Calhoun County Groundwater Conservation District Capital Assets (net of accumulated depreciation) **September 30, 2019** With Comparative Totals for September 30, 2018

(in thousands)

	C	GovernmentalActivities				Tot Goveri		t	Amount		%
	20	19	20	18	20	19	20)18	Cha	ange	Change
Office equipment Subtotal	\$	9	\$	9	\$	9	<u>\$</u>	9	\$		0% 0%
Accumulated depreciation Capital assets, net	\$	<u>5</u>	\$	<u>4</u> <u>5</u>	\$	5	\$	5	\$	<u>1</u> (1)	25% -20%

Additional information on the District's capital assets can be found in the notes to the financial statements.

Debt Administration

The District made no borrowings and had no debt outstanding at year end.

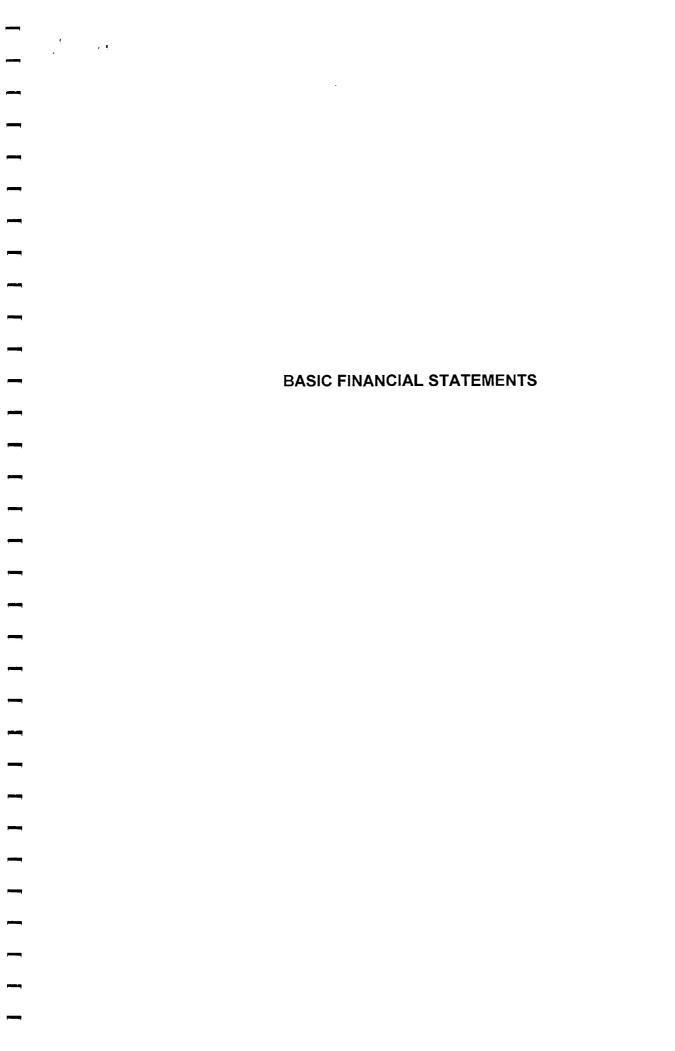
Economic Factors and Next Year's Budgets and Rates

The District's property tax rate for 2019/2020 is \$0.009500 per \$100 valuation. The net taxable value is \$4,067,447,898 resulting in a tax levy of \$386,408.

The District budgeted \$387,475 in revenues and \$359,250 in expenditures for 2019/2020.

Financial Contact

The District's financial statements are designed to present users (citizens, taxpayers, customers, investors, and creditors) with a general overview of the District's finances and to demonstrate the District's accountability. If you have questions about the report or need additional financial information, please contact the District Manager at P. O. Box 1395, Port Lavaca, Texas 77979.



CALHOUN COUNTY GROUNDWATER CONSERVATION DISTRICT STATEMENT OF BALANCE SHEET AND NET POSITION - GOVERNMENTAL FUNDS September 30, 2019

	_	General Fund		Total	<u>Adj</u> ı	ustments		atement of Net Position
Assets								
Cash and investments	\$	979,790	\$	979,790	\$	-	\$	979,790
Taxes receivable		7,748		7,748		-		7,748
Other receivables		5,739		5,739		-		5,739
Prepayments		2,553		2,553		-		2,553
Capital assets (net of								
accumulated depreciation)						3,670		3,670
Total assets	<u>\$</u>	995,830	\$	995,830	\$	3,670	\$	999,500
Linking								
Liabilities	•	520	œ	522	•		•	500
Accounts payable Payroll and other taxes payable	\$	532 4,580	\$	532	\$	_	\$	532
Total liabilities		5,112		4,580				4,580
Total liabilities		5,112		5,112				5,112
Deferred inflows of resources								
Unavailable taxes		7,748		7,748		(7,748)		-
Total deferred inflows of resources		7,748		7,748		(7,748)		
Fund balance								
Nonspendable		2,553		2,553		(2,553)		_
Committed								
Legal contingencies		112,889		112,889		(112,889)		_
Groundwater research and management		677,331		677,331		(677,331)		-
Unassigned		190,197		190,197		<u>(190,197)</u>		
Total fund balance		982,970		982,970		(982,970)		
Total liabilities, deferred inflows of								
resources, and fund balance	\$	995,830	\$	995,830				
Net position:								
Net investment in capital assets						3,670		3,670
Unrestricted						990,718		990,718
Total net position					\$	994,388	\$	994,388

CALHOUN COUNTY GROUNDWATER CONSERVATION DISTRICT RECONCILIATION OF THE BALANCE SHEET – GOVERNMENTAL FUNDS TO THE STATEMENT OF NET POSITION September 30, 2019

Amounts reported for governmental activities in the Statement of Net Position (page 7) are different because:

Total fund balance - governmental funds (page 7)	\$	982,970
Capital assets used in governmental activities are not financial resources and, therefore, are not reported in the funds.		3,670
Delinquent taxes receivable are not considered available to pay for current period expenditures and, therefore, are deferred in the funds.		7,748
Net position of governmental activities	_\$_	994,388

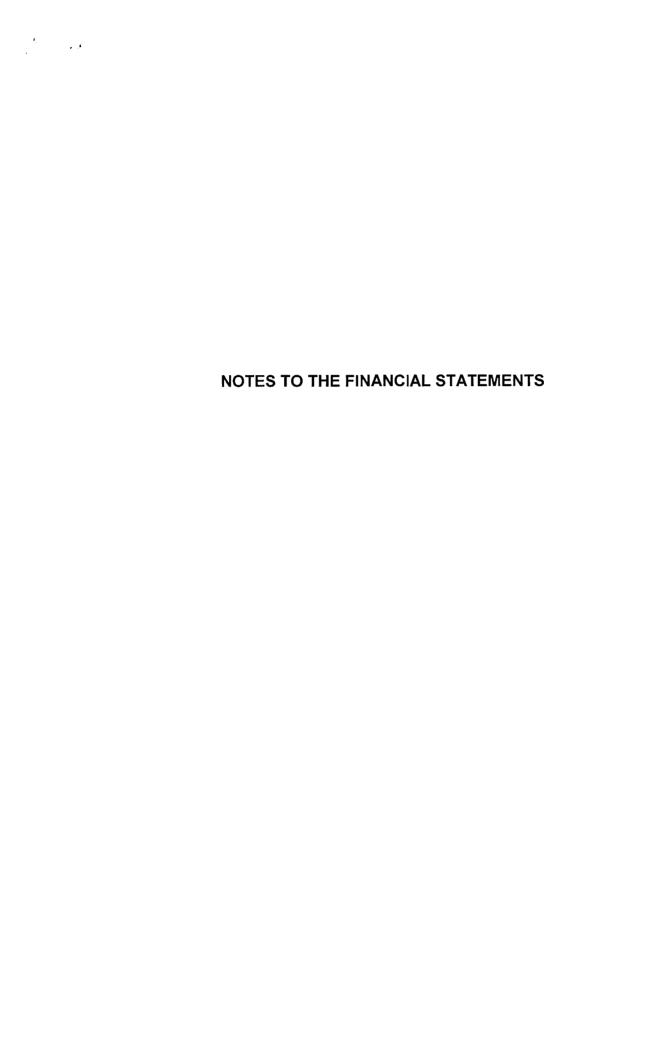
CALHOUN COUNTY GROUNDWATER CONSERVATION DISTRICT STATEMENT OF ACTIVITIES AND REVENUES, EXPENDITURES, AND CHANGES IN FUND BALANCE/NET POSITION - GOVERNMENTAL FUNDS For the Year Ended September 30, 2019

	General Fund	Total	Statement of Activities		
Revenues					
Property taxes	\$ 359,830	\$ 359,830	\$ (23)	\$ 359,807	
Interest income	1,878	1,878	-	1,878	
Other income	<u> </u>	<u> </u>		<u> </u>	
Total revenues	361,785	361,785	(23)	361,762	
Expenditures/expenses					
Service operations:	50.470	EO 470		59,479	
Personnel	59,479	59,479	-	•	
Professional fees	43,188	43,188	-	43,188	
Administrative	13,727	13,727	-	13,727	
Sponsorship and education	9,475	9,475	-	9,475	
Depreciation			1,820	1,820	
Total expenditures/expenses	125,869	125,869	1,820	127,689_	
Excess of revenues					
over expenditures/expenses	235,916	235,916	(1,843)	234,073	
Fund balance/net position:					
Beginning of the year	747,054	747,054	13,261	760,315	
End of the year	\$ 982,970	\$ 982,970	\$ 11,418	\$ 994,388	

CALHOUN COUNTY GROUNDWATER CONSERVATION DISTRICT RECONCILIATION OF THE STATEMENT OF REVENUES, EXPENDITURES, AND CHANGES IN FUND BALANCE/NET POSITION - GOVERNMENTAL FUNDS TO THE STATEMENT OF ACTIVITIES For the Year Ended September 30, 2019

Amounts reported for governmental activities in the Statement of Activities (page 9) are different because:

Net change in fund balance - total governmental funds	\$	235,916
Depreciation expense on capital assets reported in the government-wide statement of activities does not require the use of current financial resources. Therefore, depreciation expense is not reported as an expenditure in governmental funds.		(1,820)
Some revenue reported in the governmental funds was earned in prior periods and is not reported in the government-wide statement of activities.	_	(23)
Change in net position of governmental activities	\$	234,073



NOTE 1: SUMMARY OF SIGNIFICANT ACCOUNTING POLICIES AND BASIS OF ACCOUNTING

Basis of Accounting/Measurement Focus

The accounts of the District are organized on the basis of funds, each of which is considered a separate accounting entity. The operations of each fund are accounted for with a separate set of self-balancing accounts that comprise its assets, deferred outflows of resources, liabilities, deferred inflows of resources, fund equity, revenues, and expenditures or expenses, as appropriate. Governmental resources are allocated to and accounted for in individual funds based upon the purposes for which they are to be spent and the means by which spending activities are controlled.

The accounting and reporting policies of the District relating to the funds included in the accompanying financial statements conform to generally accepted accounting principles applicable to state and local governments. Generally accepted accounting principles for local governments include those principles prescribed by the Governmental Accounting Standards Board (GASB), the American Institute of Certified Public Accountants in the publication entitled *Audits of State and Local Governmental Units*, and by the Financial Accounting Standards Board (when applicable). The more significant accounting policies of the District are described below.

A. Governmental Fund Financial Statements and Government-Wide Financial Statements

The governmental fund financial statements and government-wide financial statements are combined in the Statement of Balance Sheet and Net Position - Governmental Funds and the Statement of Activities and Revenues, Expenditures, and Changes in Fund Balance/Net Position - Governmental Funds. These statements present summaries of governmental activities for the District. Fiduciary activities of the District are not included in these statements.

Government-wide financial statements are presented on an "economic resources" measurement focus and the accrual basis of accounting. Accordingly, all of the District's assets, deferred outflows of resources, liabilities, deferred inflows of resources, including capital assets as well as infrastructure assets and long-term liabilities, are included in the accompanying Statement of Balance Sheet and Net Position - Governmental Funds. The Statement of Activities and Revenues, Expenditures, and Changes in Fund Balance/Net Position - Governmental Funds presents changes in fund balance/net position. Under the accrual basis of accounting, revenues are recognized in the period in which they are earned while expenses are recognized in the period in which the liability is incurred regardless of the timing of related cash flows.

Governmental fund financial statements are accounted for on a spending or "current financial resources" measurement focus and the modified accrual basis of accounting. Accordingly, only current assets, current liabilities, and current deferred inflows of resources are included on the Statement of Balance Sheet and Net Position - Governmental Funds. The Statement of Activities and Revenues, Expenditures, and Changes in Fund Balance/Net Position - Governmental Funds present increases (revenues and other financing sources) and decreases (expenditures and other financing uses) in net current assets. Under the modified accrual basis of accounting, revenues are recognized in the accounting period in which they become both measurable and available to finance expenditures of the current period. Accordingly, revenues are recorded when received in cash, except that revenues subject to accrual (generally 60 days after year-end) are recognized when due. The primary revenue sources, which have been treated as susceptible to accrual by the District are property tax and interest income. Expenditures are recorded in the accounting period in which the related fund liability is incurred.

NOTE 1: SUMMARY OF SIGNIFICANT ACCOUNTING POLICIES AND BASIS OF ACCOUNTING (Continued)

The following is the District's Governmental Fund type:

General Fund

The General Fund is the general operating fund of the District. All financial resources, except those required to be accounted for in another fund, are accounted for in the General Fund.

B. Fund Balance Classification

The governmental fund financial statements present fund balances based on classifications that comprise a hierarchy that is based primarily on the extent to which the District is bound to honor constraints on the specific purposes for which amounts in the respective governmental funds can be spent. The classifications used in the governmental fund financial statements are as follows:

Nonspendable

Amounts that cannot be spent either because they are in nonspendable form or because they are legally or contractually required to be maintained intact.

Restricted

Amounts constrained to specific purposes by their providers, through constitutional provisions, or by enabling legislation.

Committed

Amounts constrained to specific purposes by the District itself, using its highest level of decision-making authority, the Board of Directors. To be reported as committed, amounts cannot be used for any other purpose unless the District takes the same highest level action to remove or change the constraint.

Assigned

Amounts the District intends to use for a specific purpose, but does not meet the criteria to be classified as restricted or committed. Intent can be expressed by the Board of Directors or by an official to which the District delegates the authority.

Unassigned

All other spendable amounts.

C. Restricted Resources

The District applies restricted resources when an expense is incurred for purposes for which both restricted and unrestricted net assets are available.

D. Cash and Investments

The District's cash and cash equivalents are considered to be cash on hand, demand deposits, and certificates of deposits with maturity dates of twelve months or less.

NOTE 1: SUMMARY OF SIGNIFICANT ACCOUNTING POLICIES AND BASIS OF ACCOUNTING (Continued)

E. Inventory

There is no inventory at September 30, 2019.

F. Contracts

Retainer Agreement

On December 18, 2013, the District entered into a Retainer Agreement for attorney services with the law firm of Allison, Bass & Magee, L.L.P. to advise and represent the District in legal matters as requested by the District. This agreement is in effect until dissolution of the District or upon 30 days written notice by the District or Allison, Bass & Magee, L.L.P.

Interlocal Cooperation Agreement

The District has entered into an Interlocal Cooperation Agreement with Victoria County Groundwater Conservation District (VCGCD) to provide office and field equipment incidental to the operation of the District. This contract is renewed annually. During the fiscal year ended September 30, 2019, the District paid \$17,964 in fees to Victoria County Groundwater Conservation District.

The District, along with twelve other groundwater districts which make up Groundwater Management Area 15 (GMA 15), have entered into an interlocal agreement to divide the cost of groundwater studies on behalf of GMA 15. The District has contributed \$6,250 in support of this project, and is due a pro-rata share of any unexpected funds at the termination of the project. The District's current share of contributed but unexpended funds is \$5,333.

G. Capital Assets

Capital assets purchased or acquired are carried at historical cost or estimated historical cost. Contributed assets are recorded at fair market value as of the date donated. Additions, improvements and other capital outlays that significantly extend the useful life of an asset are capitalized. Other costs for repairs and maintenance are expensed as incurred. Depreciation on capital assets is calculated on the straight-line basis over the following estimated useful lives:

Vehicle and equipment

5 - 7 years

H. Related Party Transactions

There are no material related party transactions.

I. Budget

The Board of Directors prepares and votes on the adopted budget. Budgets for the General Fund are adopted on a basis consistent with generally accepted accounting principles (GAAP) in the United States of America. Any revisions to the budget are approved by the Board of Directors. The original budget and final amended budget (when applicable) for the General Fund are used in this report.

NOTE 1: <u>SUMMARY OF SIGNIFICANT ACCOUNTING POLICIES AND BASIS OF ACCOUNTING</u> (Concluded)

J. Vacation and Sick Leave

Vacation accrues at a rate of 0.83 days per month or ten days per year for all full-time employees. Sick leave accrues at a rate of 0.42 days per month or five days per year for all full-time employees. At year end, accrued vacation was \$4,580 and is included in payroll liabilities. Employees are not entitled to their accrued sick leave if they terminate their employment with the District. Therefore, an accrued liability for sick leave is not recorded.

K. Property Tax

The Appraisal District annually prepares appraisal records listing all property within the District and the appraised value of each parcel or item as of January 1. Additionally on January 1, a tax lien attaches to property to secure the payment of all taxes, penalty, and interest ultimately imposed for the year on the property. By September 1 of each year, or as soon thereafter as practicable, the rate of taxation is set by the Board of Directors of the District based upon the aggregate appraisal value.

Taxes are levied on October 1 and are due and payable on or before January 31 of the following year. All unpaid taxes become delinquent February 1 and attach as an enforceable lien on the property as of July 1 of the following year. The Calhoun County Tax Assessor/Collector collects and remits the property taxes to the District on a monthly basis. No allowance for uncollectible taxes has been provided as such amounts are not expected to be material.

The tax rate for 2018/2019 was \$0.009800 per \$100 valuation. The net taxable value was \$3,645,867,160 which resulted in a tax levy of \$357,320. All tax monies are used for maintenance and operations.

L. Deferred Inflows of Resources

The District reports deferred inflows of resources on its General Fund balance sheet. Deferred inflows of resources arise when potential revenue does not meet both the "measurable" and "available" criteria for recognition in the current period. Deferred inflows of resources also arise when the District receives resources before it has legal claim to them. In subsequent periods, when both revenue recognition criteria are met, or when the District has a legal claim to the resources, the liability for deferred inflows of resources is removed from the balance sheet and revenue is recognized.

NOTE 2: THE FINANCIAL REPORTING ENTITY

Creation of District

Calhoun County Groundwater Conservation District operates with a Board of Directors form of government. The District was created in 2011 during the 82nd regular session of the Texas Legislature. The Texas Legislature modified the enabling legislation of the District with the passage of Senate Bill 1835 in the 83rd regular session which confirmed the District. The District operated on a voluntary basis until January 2014 when it received funding in the form of a donation from Calhoun County Economic Development Corporation. The District's mission is to develop, promote, and implement water conservation, augmentation, and management strategies in order to protect water resources for the benefit of the citizens, economy, and environment of Calhoun County, Texas.

NOTE 3: CASH DEPOSITS WITH FINANCIAL INSTITUTIONS

Custodial Credit Risk - Deposits

State statutes require that all deposits in financial institutions be fully collateralized by U.S. Government obligations or obligations of Texas and its agencies that have a market value of not less than the principal amount of the deposits. The District's deposits were fully collateralized at September 30, 2019. At year-end, the carrying amount of the District's deposits was \$979,790 and the respective bank balance totaled \$986,640. Of the total bank balance, \$250,000 was covered by Federal Depository Insurance. The remaining \$736,640 was covered by additional securities pledged to the District at September 30, 2019. The fair value of the pledged securities at year end was \$881,591.

Investments

In accordance with the Texas Government Code, Subtitle F, Chapter 2256, Subchapter A, Authorized Investments for Governmental Entities, the District can invest in the following, subject to requirements within the Code:

- 1. Obligations of, or guaranteed by Governmental Entities
- 2. Certificates of Deposit and share certificates
- 3. Repurchase agreements
- 4. Securities Lending Programs
- 5. Banker's Acceptance
- 6. Commercial Paper
- 7. Mutual Funds
- 8. Guaranteed Investment Contracts
- 9. Investment pools

The District categorizes its fair value measurements within the fair value hierarchy established by generally accepted accounting principles. The hierarchy is based on the valuation inputs used to measure the fair value of the asset. Level 1 inputs are quoted prices in active markets for identical assets; Level 2 inputs are significant other observable inputs; Level 3 inputs are significant unobservable inputs.

As of September 30, 2019 the District had no investments.

Other Investment Risks

As the District does not have investments, it is not exposed to Credit Risk, Concentration of Credit Risk or Interest Rate Risk.

NOTE 4: TAXES RECEIVABLES

At September 30, 2019, ad valorem taxes receivable of \$7,748 was considered delinquent and reported as unavailable revenue in the Government Fund financial statement.

NOTE 5: RISK MANAGEMENT

The District is exposed to various risks of loss related to torts, theft of, damage to and destruction of assets, errors and omissions, injuries to employees and natural disasters. During the year ended September 30, 2019, the District purchased commercial insurance to cover these risks.

Hurricanes can cause flooding, particularly in coastal areas such as the area where the District is located. Hurricanes can also cause windstorm and other damage and hurricane induced flooding can submerge roadways connecting coastal areas with inland areas, thus preventing the evacuation of people and/or property. If a hurricane (or other natural disaster) destroyed all or part of the area in which the District operates, the assessed value of property within the District could be substantially reduced, with a corresponding decrease in tax revenues or increase in the tax rate. Further, there can be no assurance that a casualty loss will be covered by insurance (certain casualties, including flood, are usually excluded unless specific insurance is purchased), that any insurance company will fulfill its obligation to provide insurance proceeds or that insurance proceeds will be used to rebuild or repair damaged District property. Even if insurance proceeds are available and the District does repair/rebuild damaged assets, there could be a lengthy period in which assessed values within the District could be adversely affected. The Gulf Coast region in which the District is located is subject to occasional destructive weather. There can be no assurance the District will not endure damage from future meteorological events.

The District operates in a regulated industry. As a result, various lawsuits, claims, and legal and regulatory proceedings can be instituted or asserted against the District.

NOTE 6: CHANGES IN CAPITAL ASSETS

Primary Government								
Beginning	Beginning							
Balance	Additions	Decreases	Balance					
\$ 9,102	\$ -	\$ -	\$ 9,102					
9,102	-		9,102					
3,612	1,820		5,432					
3,612	1,820		5,432					
\$ 5,490	\$ (1,820)	\$ -	\$ 3,670					
	\$ 9,102 9,102 3,612 3,612	Beginning Balance Additions \$ 9,102 \$ - 9,102 - 3,612 1,820 3,612 1,820	Beginning Balance Additions Decreases \$ 9,102 \$ - \$ - 9,102 - - 3,612 1,820 - 3,612 1,820 -					

Depreciation expense was charged to primary government in the amount of \$1,820.

NOTE 7: OPERATING LEASE

The District leases office space from 301 South, LLC for \$725 per month plus a potential increase from year to year for Lessor's increased amount of maintenance, repair, clean up, and utilities provided; however, such increase shall not be more than five percent (5%) in any lease year. Total rent expense for the office space was \$8,700 for the year ended September 30, 2019. The lease term concluded on April 30, 2019, and continues to be carried forward on a month to month basis under the same terms as the original lease.

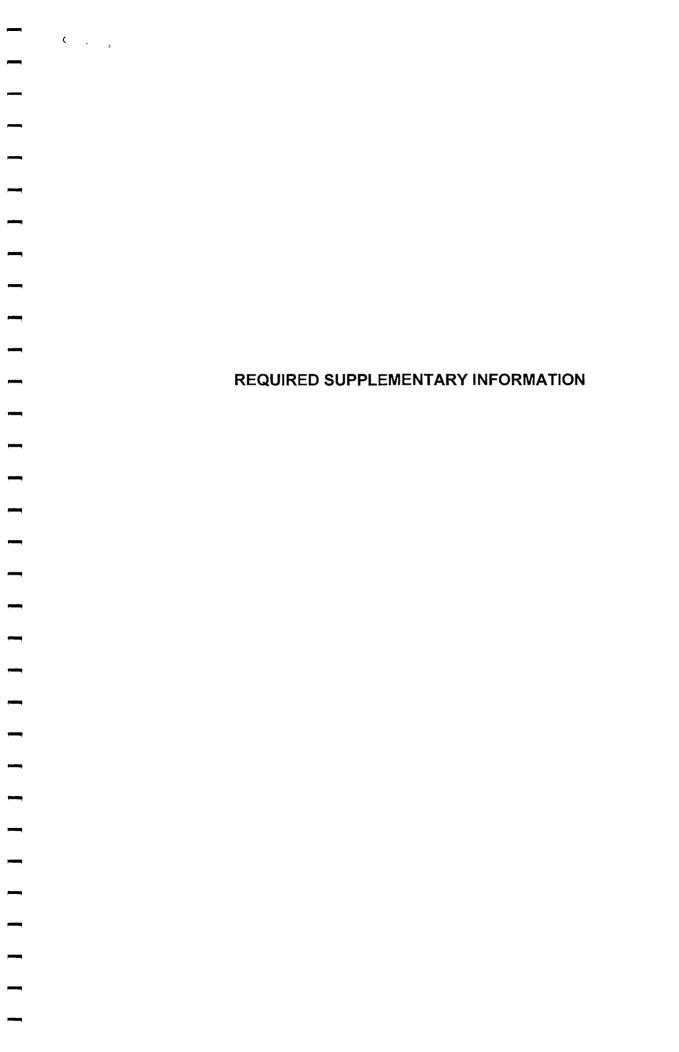
NOTE 8: FUND BALANCES

For the fiscal year end September 30, 2019 the District's fund balance consisted of \$2,553 in nonspendable funds due to prepayments, \$112,889 committed for legal contingencies, \$677,331 committed for groundwater research and management (groundwater conservation, monitoring, research, management, protection, and planning) and \$190,197 in unassigned funds. A schedule of fund balances is provided below:

	 General Fund	Go ₁	Total Governmental Funds		
FUND BALANCES					
Nonspendable	\$ 2,553	\$	2,553		
Committed					
Legal contingencies	112,889		112,889		
Groundwater conservation	112,889		112,889		
Groundwater monitoring	112,889		112,889		
Groundwater research	112,889		112,889		
Groundwater management	112,888		112,888		
Groundwater protections	112,888		112,888		
Groundwater planning	112,888		112,888		
Unassigned	 190,197		190,197		
Total fund balances	\$ 982,970	\$	982,970		

NOTE 9: SUBSEQUENT EVENTS

In preparing these financial statements, events and transactions have been evaluated for potential recognition or disclosure through February 24, 2020, the date the financial statements were available to be issued.



CALHOUN COUNTY GROUNDWATER CONSERVATION DISTRICT REQUIRED SUPPLEMENTARY INFORMATION BUDGETARY COMPARISON SCHEDULE – GENERAL FUND For the Year Ended September 30, 2019

	Original Budget	Final Budget	 Actual	F	/ariance Positive legative)
Revenues					
Property taxes	\$ 357,443	\$ 357,443	\$ 359,830	\$	2,387
Interest income	1,440	1,500	1,878		378
Other income		 	 . 77		77
Total revenues	 358,883	358,943	361,785		2,842
Expenditures/expenses					
Service operations:					
Personnel	57,500	56,000	59,479		(3,479)
Professional fees	173,500	179,000	43,188		135,812
Administrative	29,250	29,250	13,727		15,523
Sponsorship and education	60,500	62,250	9,475		52,775
Capital outlay	2,500	2,500	_		2,500
Total expenditures/expenses	323,250	329,000	 125,869		203,131
Excess of revenues over					
expenditures/expenses	 35,633	\$ 29,943	 235,916	\$	205,973

CALHOUN COUNTY GROUNDWATER CONSERVATION DISTRICT NOTE TO REQUIRED SUPPLEMENTARY INFORMATION For the Year Ended September 30, 2019

NOTE 1: BUDGET

The budget for the Governmental Fund adopted during the year by the District was prepared using the modified accrual basis of accounting in accordance with generally accepted accounting principles. The General Fund has a legally adopted budget.